





## **JCY-1900**

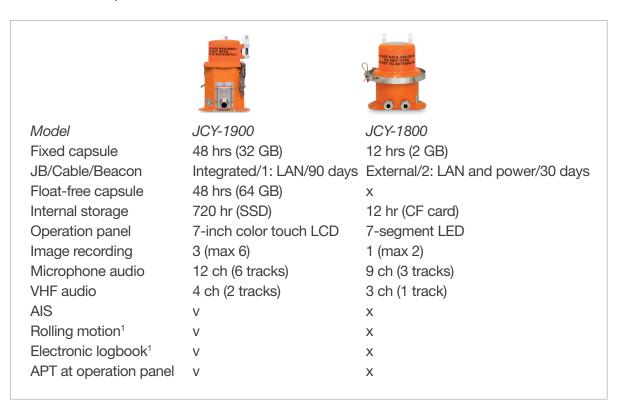
Long term performance and reliability

www.jrc-world.com

#### Yōkoso, new VDR

In addition to with the revised Voyage Data Recorder (VDR) performance standards MSC.333(90) which came into force on 1 July 2014, in line with the revised EPIRB performance standards MSC.494(104) which came into force on 1 July 2022, JRC welcomes or as we say in Japan, yōkoso, to our fourth generation VDR model, the JCY-1900. Having been involved in VDR development from the very beginning in 2001, this latest revision in the performance standards has allowed JRC to re-think, develop and design its latest model with the standard attention to detail for performance, reliability and long term competitive cost of ownership.

Differences with previous model;



The new VDR performance standard MSC.333(90) has a major impact on the event recording requirements. Prior to the new VDR regulations coming into force, a minimum of 12 hours of recording was mandatory in either a fixed or float-free capsule installed onboard the vessel. After 1 July 2014, both a fixed and float-free capsule are required to be installed and data must be recorded for a minimum of 48 hours in both capsules with an additional 30 days/720 hours stored within the VDR.

Further changes set by IMO are that both X-band and S-band radar, ECDIS display image and AIS data must be recorded, as well as an improvement of audio recording with separated tracks. If installed, an inclinometer to measure vessel's motion and/or electronic logbook, must be recorded.



# No new S-VDR regulation, yet a new model

For Simplified Voyage Data Recorder (S-VDR), there will also be the new JCY-1950<sup>2</sup> variant available with just one capsule, fixed or float-free. JRC is a company founded on the principles of long term reliability and customer support and there are many ship owners sailing with older S-VDR makes and models that might no longer be supported. JRC views this as a duty to these owners to continue to offer an acceptable alternative solution.

<sup>2</sup>Conforming to the S-VDR performance standards MSC.493(104), which is a revised EPIRB performance standards.






### Capsules, fixed and float-free

In recent years, JRC has proven to be one of the most reliable VDR system manufacturers on the market. Providing both fixed and float-free capsules that are industry tested, without compromising our renowned quality. The latest advancements in technology and a highly stable platform are aimed to assist the mariner with a safer nautical future and the ship owner with a low cost of ownership during the period installed on the vessel.



## Proven black box design, hardware for mariners

The JCY-1900 is, like its predecessor, black box designed, uses our own designed and fabricated, reliable, marinized hardware, with an easy IP based format, purposely designed for our VDR. The heart of the VDR is the recording control unit, which controls and manages all sensor, audio and image interface inputs and outputs.



Fixed and or float-free capsule(s)
Operation panel unit (7-inch display)
X- and S-band radar, ECDIS via LAN (option RGB)
Sensor data serial/LAN (option analog/dry contact)
VHF and (waterproof) microphone audio
Playback/real-time monitoring PC

Various networks are available including VDR network control for connected capsules and the operation panel, which is also used by authorities to retrieve any necessary data following an incident. In addition, the special JRC network can be connected to JRC's Multi Function Display and user network for real-time monitoring.

There is also an internal UPS included as standard, which is able to power the VDR for 2 hours in case of power failure. During blackout only bridge audio is recorded and will automatically return to normal condition after power is restored.



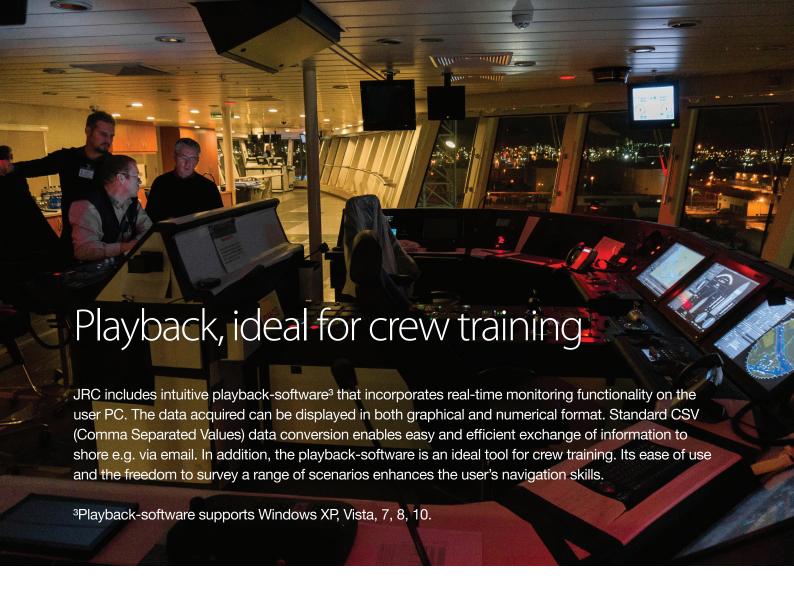
### System operation, on a 7-inch display

Newly designed for the JCY-1900 is the 7-inch color LCD touch display which allows full system operation. Displaying various VDR alerts with detailed information, see what sensors are connected including status, view the latest recorded image data of radar and ECDIS and playback of audio tracks recorded from microphones.

System setup on the new operation panel unit displays currently installed software version, performance test results, and even allows you to see actual operating lifetime of parts that need regular replacements. For example, knowing the status of the capsule battery and the fan in the recording control unit enables in-service replacement in a timely manner without causing downtime or interfering with the vessels' already busy and expensive schedule. The USB port on the front of the display allows copying of data from the VDR.



The 7-inch wide display has allowed JRC engineers to develop an exiting new software approach that offers simple-to-use icons, based upon JRC's experience with simple menus and dedicated functions, inspired by our innovative Multi Function Display (MFD). JRC carries forward the design and presentation elements within our own distinctive and visual style to this small operation panel, which can clearly be seen to be within the JRC family of products. Developed with our own built-in quality that ship owners, managers and maritime administrations have long relied upon from JRC.



# Remote maintenance, closer to you than ever



The new JRC VDR has a dedicated server integrated as standard to support our JRC proprietary Remote Maintenance System (RMS) using IP-routing technology to monitor status of navigation and radio communication equipment onboard, via JRC's FB or GX Inmarsat satellite communications systems, to establish a highly secure connection data link to the vessel. This allows a cost-effective determination of the operating status, software version numbers installed, etc., of the JRC equipment onboard whilst the vessel is at sea. Being able to diagnose a problem remotely, accurately, reliably and quickly, allows the ship owner to save one of the most precious commodities, time. JRC can make preparations at the next port for the necessary repair work, dramatically increasing the return to work status, using our comprehensive and well-trained global support network.

#### Built, around our MFD

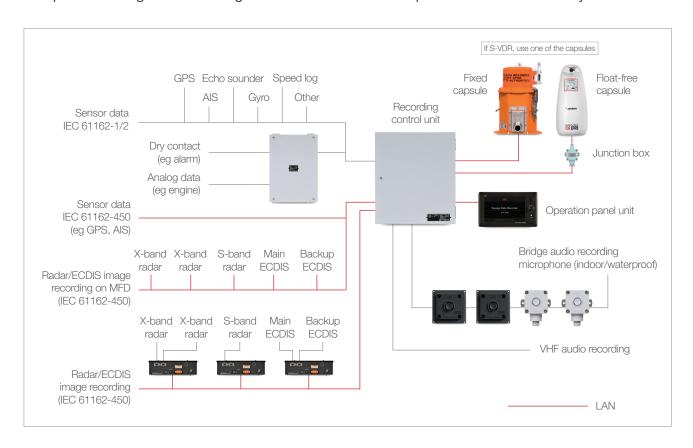
The JCY-1900 is built around our revolutionary new Multi Function Display (MFD) which functions as radar and/or ECDIS. The unit supports a LAN video input with a maximum of 6 video signals, which allows a straightforward and seamless integration of our MFD, supporting multiple radars and paperless sailing with dual ECDIS.

Naturally, connecting our previous generation radar/ECDIS equipment or other third party radar/ECDIS are also possible, although may require additional hardware.



### System diagram

The VDR can be connected to various navigation and communication equipment and sensors onboard a ship. JRC's straighforward configuration assures continuous performance of the VDR system.



Operation panel unit ROHS NCG-1900/1950 Weight 800 g





7-inch LCD color display 800 by 480 pixels Built in speaker Touch + rotate and push button USB (copying of data) Temperature: -15°C to 55 °C Power from NDV-1900/1950

#### Fixed protective capsule unit

NDH-338 Weight 6.8 kg





TCP/IP protocol (IEE802.3)
32 GB SSD (48 hr record)
Operates 90 days after activation
Detectable 1800 to 3600 m<sup>4</sup>
37.5 kHz underwater beacon
Temperature: -25°C to 55 °C
Power from NDV-1900/1950

#### Float-free capsule unit RoHS NDH-339B Weight 5.4 kg






TCP/IP protocol (IEE802.3) 80 GB SSD (48 hr record) Operates 168 hr after activation Proteced up to 10 m depth 5 min 406/121.5 MHz EPIRB frequency Temperature: -20°C to 55 °C Power from NDV-1900/1950

<sup>&</sup>lt;sup>4</sup>Depending on sea conditions

Recording control unit RoHS NDV-1900/1950 Weight 22.5 kg



Up to 48 channel IEC 61162 -1 (22 ch), -2 (2 ch), -450 (24 sensors) Microphone 12 ch (6 tracks) VHF 4 ch (2 tracks) Image 6 ch (ECDIS, X & S radar) 512 GB SSD (720 hr record) Power 100 to 240 VAC (230 VA)

Microphone unit ROHS NVT-181 Weight 200 g



Flush mount installation
Range receive radius 3.5 m
Built-in speaker for audio test
Temperature: -15°C to 55°C
Protection rate: IP22
Compass safety distance 0.1 m
Power from NDV-1900/1950

Junction box ROHS NQE-7700A Weight 600 g



Required for float-free capsule between NDH-339B and NDV-1900/1950
Built-in terminal blocks
Wall mount installation
Temperature: -25°C to 55°C
Humidity: ≤93 % noncondensing

Protection rate: IP56

#### Waterproof microphone unit RoHS


NVT-182 Weight 500 g



Wall mount installation
Range receive radius 3.5 m
Built-in speaker for audio test
Temperature: -25°C to 55°C
Protection rate: IP56
Compass safety distance 0.1 m
Power from NDV-1900/1950

#### Digital signal converter (32CH) ROHS

NCT-82 Weight 2.8 kg




32 channel dry contact signals
Output to IEC 61162-1
Driving power +12 VDC
Optional analog interface board
(CEF-60) may be built in to
convert to serial signals
Power 100 to 240 VAC (20 VA)

130 mm

130 mm

#### Digital signal converter (64CH) ROHS

NCT-83 Weight 4.2 kg



64 channel dry contact signals Output to IEC 61162-1 Driving power +12 VDC Optional analog to digital conversion board (CEF-60) may be built in to convert to serial signals Power 100 to 240 VAC (25 VA)

Data acquisition unit RoHS NCT-84 Weight 4.3 kg





10 serial interface to LAN: IEC 61162-1 (8 channels) IEC 61162-2 (2 channels) Gyro interface (step/synchro) THS out (true heading/status) VBW out (ground/water speed) Power 100 to 240 VAC (10 VA)

Frame grabber unit ROHS NWP-69 Weight 1.5 kg





2 video channel input
Analog RGB/Hs/Vs
Up to 1920 by 1200 pixels
Record interval 15 sec/image
Output to NDV-1900/1950 via LAN
Refresh rate 60 to 85 Hz
Power 100 to 240 VAC (15 VA)


#### In the box

Recording control unit (JCY-1900) NDV-1900 Recording control unit (JCY-1950) NDV-1950 Operation panel unit (JCY-1900) NCG-1900 Operation panel unit (JCY-1950) NCG-1950 Fixed protective capsule unit NDH-338 Float-free capsule unit NDH-339B Microphone unit NVT-181 Junction box NQE-7700A Playback software for the accident CYC-825 investigators Playback software for users CYC-826 Spare parts

#### **Options**

Microphone unit	NVT-181
Waterproof microphone unit	NVT-182
Digital signal converter (32 CH)	NCT-82
Digital signal converter (64 CH)	NCT-83
Data acquistion unit	NCT-84
Analog to digital conversion board	CEF-60
Frame grabber unit	NWP-69
Spare parts	

In case JCY-1950 S-VDR retrofit installation, only one of the two capsules require to be installed.



www.jrc-world.com

#### Centers of Excellence

Houston, Rotterdam, Singapore, Tokyo